更新版資訊

WinFast TV2000 XP

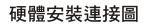
更新版新增功能簡介

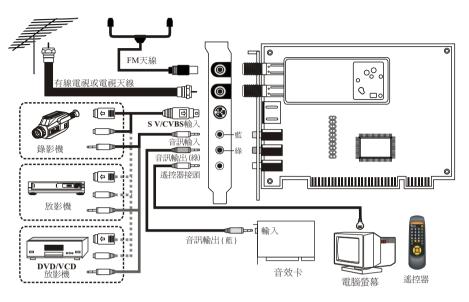
- A. 最新版 WinFast TV/FM 軟體新增功能:
 時光平移 (TimeShifting) 讓您在錄影的同時,迴轉至較早的畫面觀賞。
 設定對話框經重新設計,操作更容易,使您在使用設定功能時更爲方便。詳細資料請參考線上支援(按下面板上的)按鈕)。
- B. 最新驅動程式在任何作業系統下都可使用自動安裝 (Autorun) ○並於重 新開機後自動安裝 WinFast TV/FM 軟體 ○
- C. 音訊輸出必須連接至音效卡的輸入接頭 (line-in)。
- D. 系統需求更新∘

系統需求

一個相容於 PCI 2.1 以上插槽 Pentium II 300MHz 以上或其相容的PC系統 以MPEG1格式錄影,需使用Pentium III 450 MHz 以上系統 以MPEG2格式錄影,需使用Pentium III 650 MHz以上系統 64MB以上系統記憶體

Microsoft Windows XP/2000/ME/98SE作業系統及16-bit 音效卡







LR6606 P/N: W0600211

Update Summary

A. New WinFast TV/FM application featuring:

Time Shifting, which makes possible the viewing of recording when it is still in progress.

New configuration dialogs, which immensely increase your ease of use. Refer to online help for details (by clicking) on the control panel).


- B. The **Autorun** program of driver installation available for all Windows users on any operating system. All it takes to install the driver is insert the software CD and click **WinFast TV2000 XP.** And then restart your computer and the installation of the WinFast TV/FM software will automatically take place.
- C. Audio output is now to be connected with the line-in port on your computer sound card.
- D. System requirements update.

System Requirements

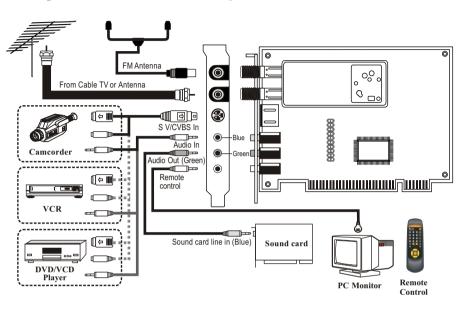
A PCI 2.1 or higher compliant slot Minimum Pentium II 300 MHz compatible PC Pentium III 450 MHz or higher for MPEG1 recording Pentium III 650 MHz or higher for MPEG2 recording Minimum 64MB of system memory and a 16-bit sound card Microsoft Windows XP/2000/ME/98SE operating System

Time Shifting

Time Shifting is a type of recording that enables you to view, rewind or stop the plavback of recorded video when its recording is still in progress. It is used mainly when the viewing of a TV broadcast is interrupted and you do not want to miss any of it. By clicking the Time Shifting button, you start recording the TV broadcast; when you return from the phone, you can choose to view the part vou've missed or search for that vou want to view with the TV broadcast is still plaving in the sub screen and the recording still continues.



Complete Connection Diagram



LR6606 P/N: W0600211